

//lumil > Partitions



SMARTIA PARTITIONS

INTRODUCTION

P200 STANDARD

SMARTIA P100 SLIM	
GENERAL INFO TECHNICAL CHARACTERISTICS DRAWING SECTIONS	1 C 1 Z
SMARTIA P200 SLIM	
GENERAL INFO TECHNICAL CHARACTERISTICS DRAWING SECTIONS	20 22 24
SMARTIA P150 URBAN	
GENERAL INFO TECHNICAL CHARACTERISTICS DRAWING SECTIONS	28 30 32
P100 STANDARD	36

38



EMBRACING MINIMALISM IN GLASS PARTITION WALLS

SMARTIA P100 Slim, P200 Slim & P150 Urban are ALUMIL's proposals for minimal partitioning systems of extraordinary performance, ideal for the construction of glass dividers in modern office buildings, meeting rooms, hotels, airports and other special facilities.

Designed to "unify" separate spaces in style.

∕/lumil > SMARTIA Partitions

BRING LIGHT IN...

KEEP NOISE OUT!





Maximum transparency & lighting

Single or double glazing surfaces, with less visible aluminium, allow the unimpeded diffusion of natural and artificial light. Spaces become easily illuminated, more energy efficient and undoubtedly comfortable to work in.



Top sound insulation

Noisy environments, overcrowded with vibrant meetings can affect workplace concentration. Our partitioning systems guarantee enhanced levels of sound reduction and acoustic privacy, creating quiet zones within your office area (up to 49 dB).



Absolute minimalism and upgraded aesthetics

Straight and thin lines of aluminium create unnoticed frames and grids, offering elegant proposals for modern office premises. Less aluminium, more style!



Wide range of technical solutions

These three versatile series allow the creation of complex typologies (e.g., "T" or "cross" structures), with adjustable corners, closed or open-air glass walls and functional doors.



THREE DISTINCT SERIES TO MEET ALL PROJECT NEEDS

>SMARTIA P100 Slim

The main proposal for glass partitions of minimal design, ideal for modern office buildings. A very useful tool for architects, with a wide range of technical solutions to meet complex project needs.





>SMARTIA P200 Slim

Double glazed partitioning system with unframed glass panels, firmly attached to the aluminium framework. The subframe stays concealed (structural), thanks to the perimetrical ceramic coating.

>SMARTIA P150 Urban

Single glazed glass walls, framed around with aluminium profiles at different levels. The series allows the creation of profile grids with a distinguishing steel look; a unique proposal for the interior design.



DIVIDE SPACES EFFICIENTLY

ENJOY PRIVACY

Minimal glass walls, ideal for boosting working productivity and creativity

P100 Slim

//lumil > SMARTIA

SMARTIA P100 Slim is a minimal aluminium-framed office partition with double glazing. High aesthetics and a wide range of sturdy applications upgrade the working conditions.



ADVANTAGES

- Very thin aluminium profiles and well decreased sight lines to enhance lighting levels.
- Attention to detail, to achieve highly stylish result.
- High sound insulation for comfortable working conditions.
- Technical complexity, e.g. adjustable corner, thanks to additional aluminium profiles.
- Concealed and robust aluminium framework to allow constructions of large dimensions, from floor to ceiling.




∕/lumil>SMARTIA P100 Slim

TECHNICAL

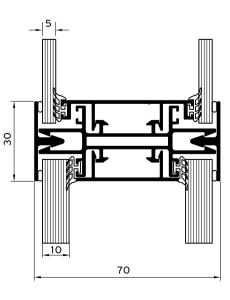
CHARACTERISTICS

- Visible face width 30 mm & basic depth 70 mm.
- Door sash of same thickness (30 mm).
- ALUMIL design handle & hinge set (up to 80 Kg per sash).
- Double glazing from 5+5 mm to 10+10 mm thickness.
- Sound reduction 47 dB (fixed) & 42 dB (door).
- Max door dimension, up to 1.0 x 2.7 m.










SMARTIA P100 Slim

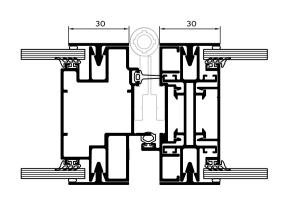
TECHNICAL

CHARACTERISTICS



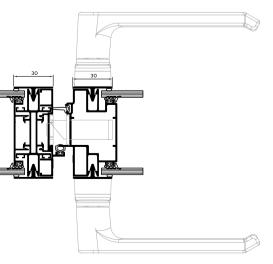
DOOR HINGE DETAIL





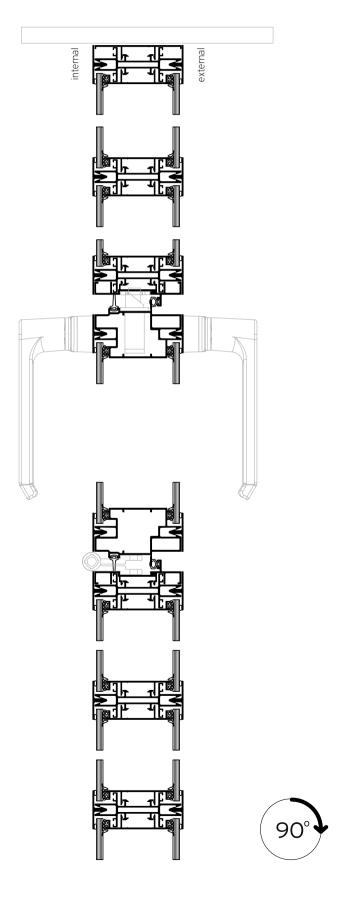




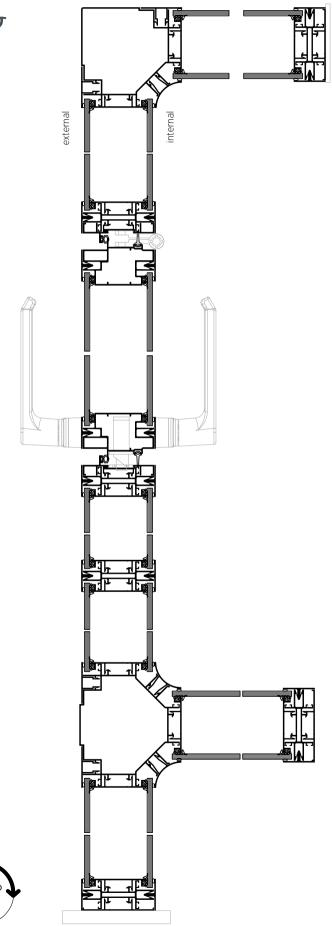




Fixed parts with hinged door panel

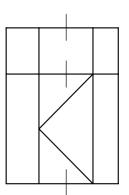


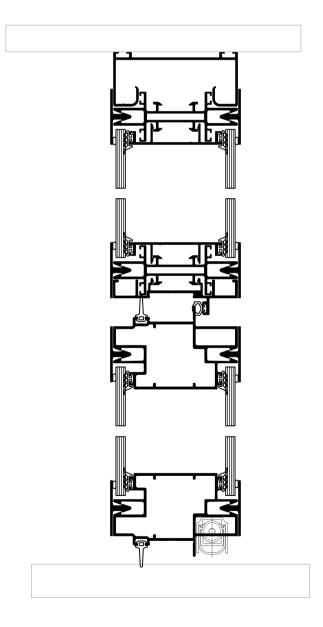
Fixed parts with hinged door panel and corner & "T" shape structures





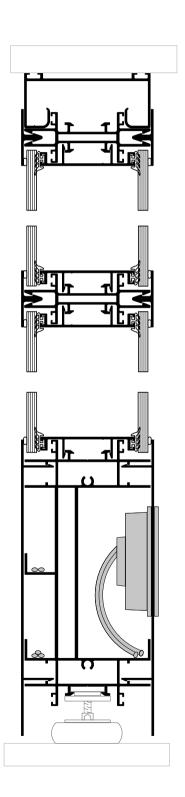
Vertical section of hinged door with fanlight

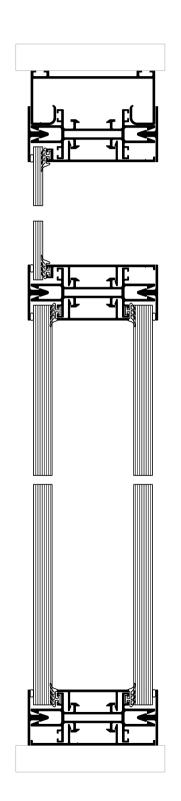




Vertical section of fixed walls and kicking plate (wiring)

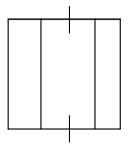
Single and double glazing

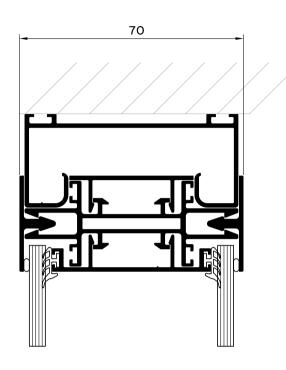


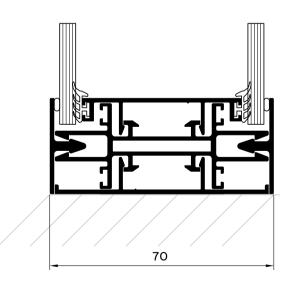




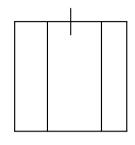
Glass wall (floor to ceiling)

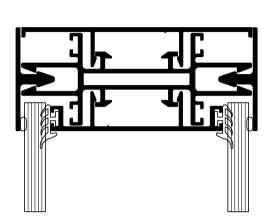




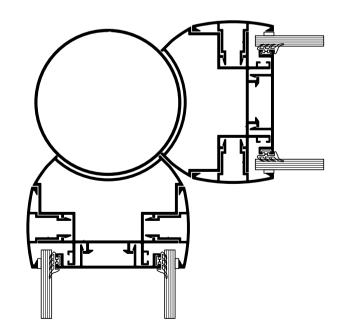


Open - air

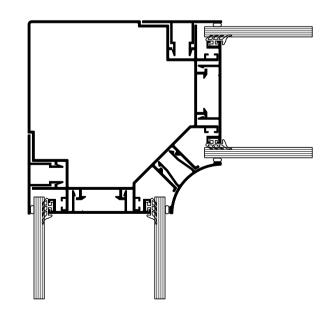




Adjustable Corner



Fixed corner



SMARTIA P200 Slim

SMARTIA P200 Slim is a structural partitioning system

with large glass panels hanging on the concealed aluminum framework, at both sides.

The series offers sound-insulated spaces for concentration, rich lighting and undoubtedly modern aesthetics.



ADVANTAGES

STRUCTURAL ELEGANCE FOR TOTAL TRANSPARENCY

- Modern aesthetics with fully glazed wall surfaces (structural).
- Minimal design thanks to the very thin lines (49 mm).
- High sound insulation for comfortable working conditions.
- Possibility of complex typologies, e.g., cross or "T" shape structures.
- Concealed and robust aluminium framework to allow large dimensions.



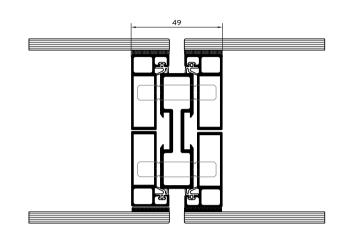
/IUmil>SMARTIA characterized by openness, howesty and consistency. We have and achieve petter re. -. We believe that the result - the te ation apriconstructive dialogue. [In f all. The company supports new ideas a tistive] We make use of e are alwa proposale [Lovalty] dern Greeks often use to describe o company === omething with soul call terized or passi nness, honesty a tency. We harries mitments on k ing influ external factors or by Sonar Sympathies and est Team Spiri e trial the re uits of the te lieve beiller results. We always n : and and ALL War War make use o resource demstructive dialogue atio The co esals [Lov Jany supports new of all Visible face width 49 mm and basic depth 98 mm (depending on the glass thickness). • ALUMIL design handle & hinge set (up to 80 Kg per sash). • Sash with one structural side and one with glazing bead. Sound reduction 49 dB (fixed) & 38 dB (door). • Max door dimensions, up to 1.0 x 3.0 m.

TECHNICAL

CHARACTERISTICS

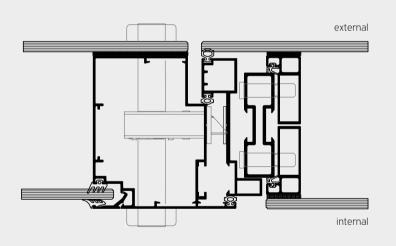
GLASS WALL DETAIL





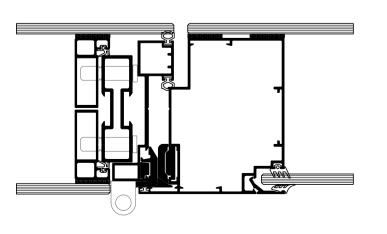
DOOR HANDLE DETAIL





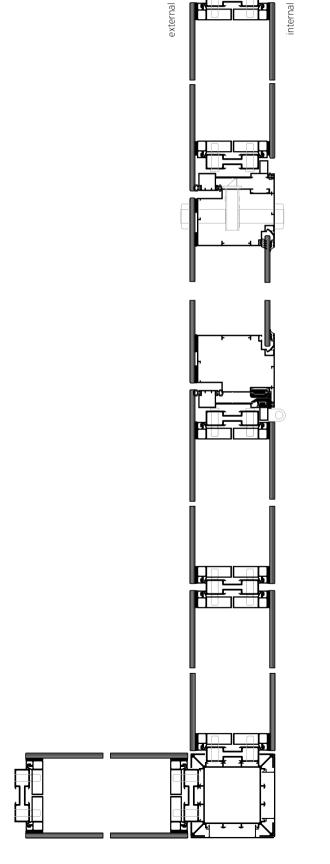
DOOR HINGE DETAIL





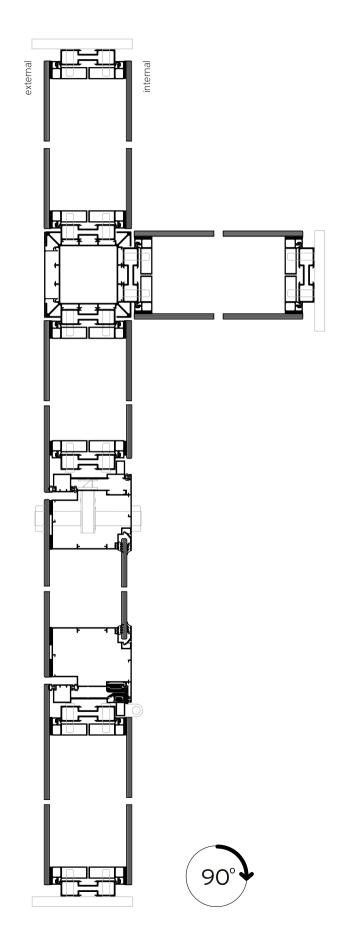


Fixed parts with hinged door panel and corner construction



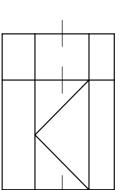


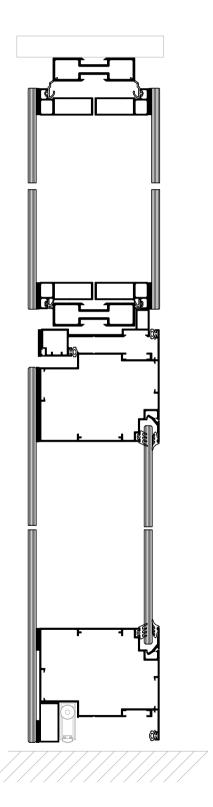
Fixed parts with hinged door panel and "T" shape construction



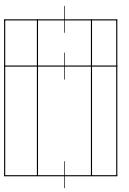


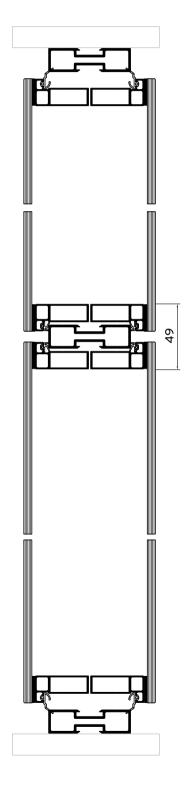
Vertical section of door with fanlight





Vertical section of fixed wall with fanlight





UNIQUE IN STYLE

SMARTIA P150 is an additional proposal for office partitions,

which consists of single glass panels, firmly fixed on a "multi-leveled" aluminium framework.

Quite light and with small or larger frames, the series has a distinguishing "Steel Look".



ADVANTAGES

- Unique design for modern office facilities.
- Quite robust for floor-to-ceiling constructions.
- Sufficient sound insulation.
- Possibility of complex typologies, e.g., cross or "T" shape structures.

STEEL LOOK



∕/lumil >SMARTIA P150 Urban

TECHNICAL

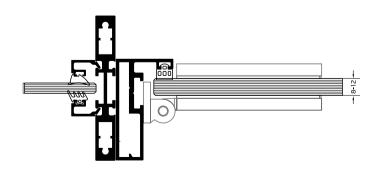
CHARACTERISTICS



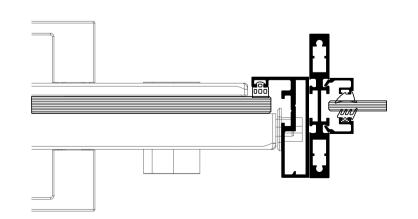
- Visible aluminium face width 40 mm.
- Fixed walls with 6mm glass thickness.
- Frameless glass door of 10mm thickness, up to $1.0 \times 2.6 \text{ m}$.
- Special handle & hinges set (up to 65 Kg per sash).
- Combined with P100 mullions for complex typologies (i.e., "T" shape).
- Sound reduction 34 dB.







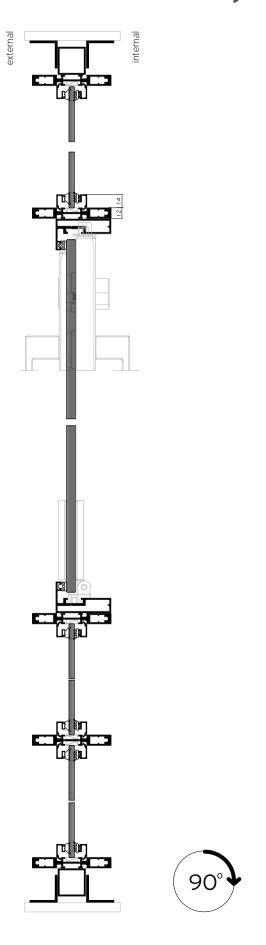




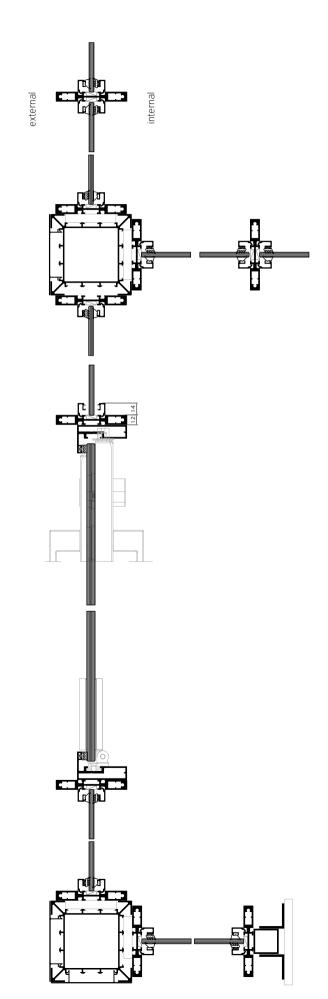




Fixed parts with hinged glass panel

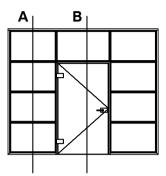


Fixed parts with hinged glass panel, corner and "T" shape construction

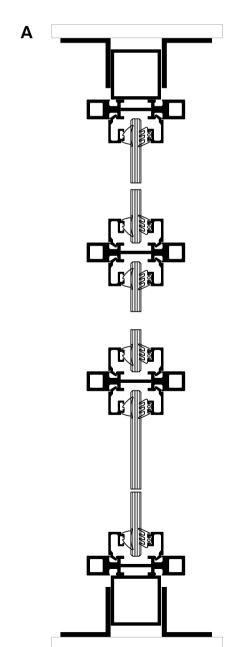




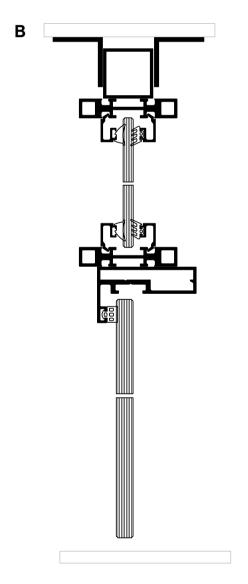
∕/lumil > SMARTIA P150 Urban

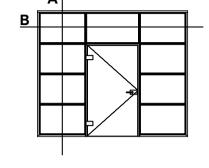


Vertical section of triple

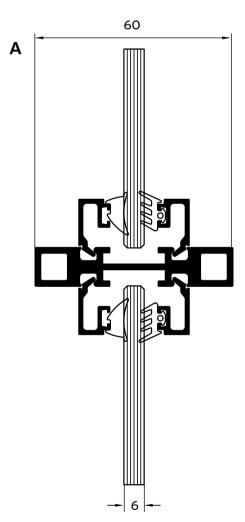


Vertical section of door with fanlight

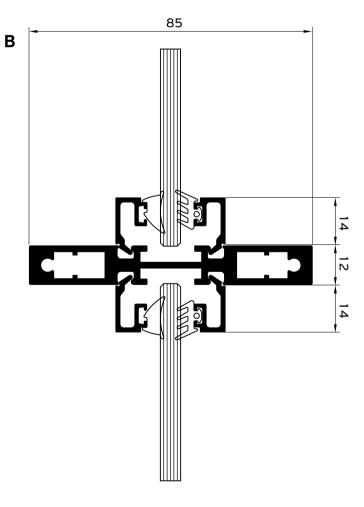




Horizontal transom



Vertical transom



∕/IUmil > SMARTIA P100 Standard



SMARTIA P100 Standard is a classic interior partitioning system in straight and thin lines,

a bit wider than its slim version, P100 Slim (39 instead of 30mm). The series offers solutions widely implemented for offices, meeting rooms and banqueting, and wherever partitioning is a matter of purpose and style.



TECHNICAL CHARACTERISTICS

- Visible face width 39 mm & basic depth 70 mm.
- Door panel variety, i.e., flat and curved aluminium, wooden or frameless.
- Double glazing, 5+5 up to 10+10mm.
- Sound reduction 45 dB.
- Max door dimensions, up to 1.0 x 2.6 m.





SMARTIA P200 Standard is a partitioning system with elegant lines and high aesthetics,

ideal for modern business premises. Its face width is larger than its slim version (90 mm instead of 49 mm),

but with greater sturdiness and variety on door panels (structural, semi-structural, etc.).



TECHNICAL CHARACTERISTICS

- Visible face width 90 mm and basic depth 98 mm (depending on the glass thickness).
- Door with one or both-sided structural design.
- ALUMIL design handle & hinge set (80 Kg per sash).
- Complete variety of typologies, cross and "T" shape structures included.
- Sound reduction 42 dB.
- Max door dimensions, up to 1.0 x 3.0 m.



www.alumil.com

DISCOVER MORE:



ALUMIL HEAD OFFICES & SHOWROOM - THESSALONIKI

GOGOUSI 8, EFKARPIA THESSALONIKI - GR 56429 TEL.: +30 2313011000 FAX.: +30 231692473 E-MAIL.: info@alumil.com

ALUMIL **HEADQUARTERS**

KILKIS INDUSTRIAL AREA

KILKIS - GR 61100 TEL.: +30 23410 79300 FAX.: +30 23410 71988 E-MAIL.: info@alumil.com



















